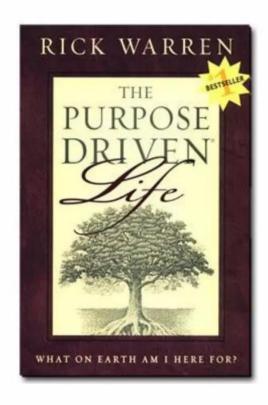
JOB HUNTING



Step 2: START WITH YOUR LIFE'S PURPOSE





Step 4: PRINCIPLES TO FOLLOW

1. BE FLEXIBLE

focus your attention on next 1-2 yrs

2. WORK FOR THE RIGHT PERSON

- you'll learn a lot
- you'll get to follow them as they rise

Step 5. TAKE ACTION TO LAND YOUR DREAM JOB:

- 1) Decide where you'd want to work
- 2) Build your online reputation
- 3) Prepare
- 4) Get social
- 5) The interview
- 6) The follow-up

1) Decide Where You'd Want to Work











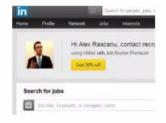






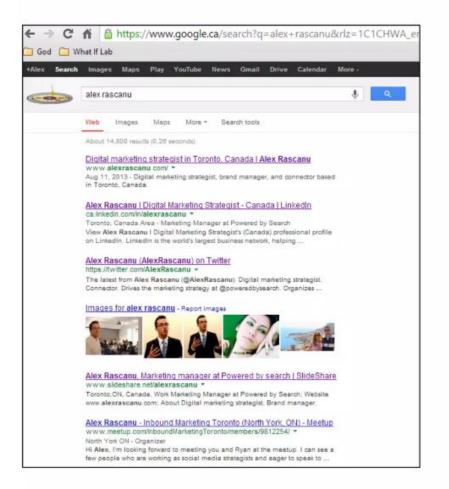








2) Build Your Online Reputation









3) Prepare

i. Research about each company, its competitors and industry

ii. Be prepared to answer these questions:

- Tell us about yourself.
- Why do you want to work in this industry?
- Why do you want to work for our company?
- Why did you apply for this role specifically?
- Tell us about how your skills and past experiences would benefit you in the role you've applied for.
- What are your top 3 strengths and top 3 weaknesses?
- Why should we hire you instead of one of the other candidates?

iii. Targeted resume and cover letter

iv. Online resume on LinkedIn (and Re.vu)









4) Get Social

- i. Attend industry events
- ii. Ask friends for job leads from each company



- iii. Follow and interact with them on their blog and social media
- iv. Follow and interact with the CEO and staff working in the department you'd like to be part of.

4 TIPS on how to connect with the right people:

Check out the company's site and LinkedIn page

- Use Google.ca (or Rapportive in Gmail) to find email addresses
- Email your resume to the right person. Or mail it! Or get a friend inside the company to forward it.
- Tell a passionate story



